



ARE YOU SENDING YOUR PATIENTS HOME WITH CONFIDENCE?


The FARRELL* Valve System is the ONLY closed system designed to continuously relieve gastric pressure and collect enteral feeding formula and gastrointestinal contents from patients utilizing an enteral device.

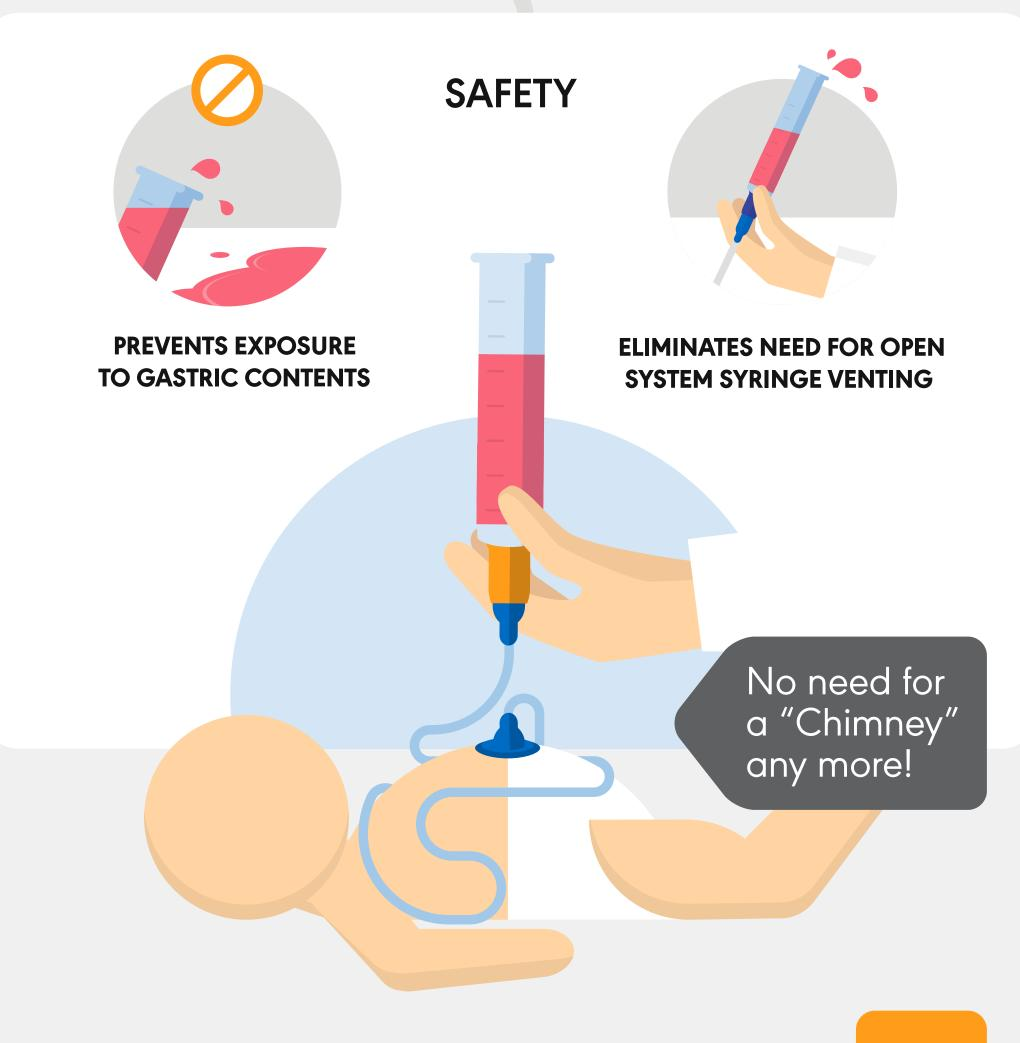








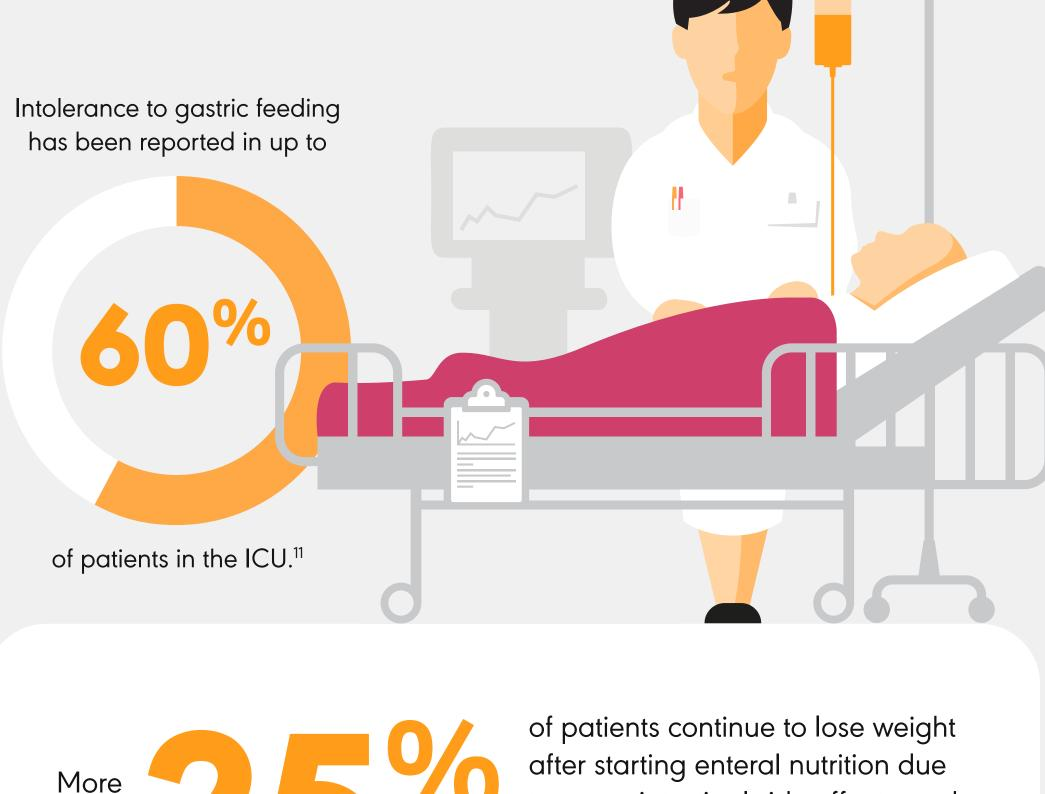




to gastric fluids, and the loss of gastric contents, including electrolytes, gastric fluid, and medications. Karen Bonner, RN

could cause the skin to be irritated from exposure

The FARRELL* Valve can prevent spills that




than

BENEFITS OF REDUCED **GASTRIC PRESSURE**

to gastrointestinal side effects, such

as fullness, bloating, diarrhea,

and constipation.8,12



FACILITATES ENTERAL FEEDING

TOLERANCE AND HELPS PATIENTS

MAY BENEFIT FROM THE FARRELL* VALVE SYSTEM

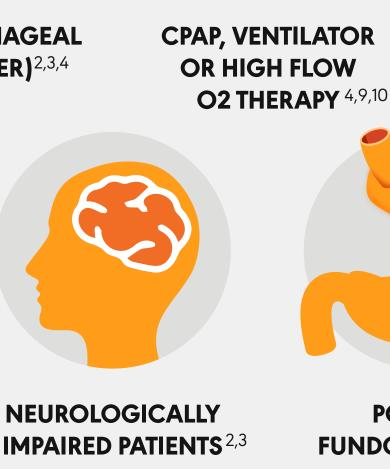


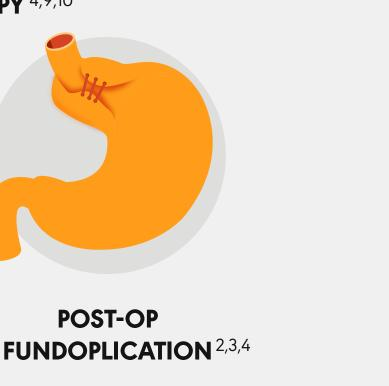
IMPROVES PATIENT

COMFORT AND REDUCES PAIN 5,6

MEDICAL CONDITIONS AND THERAPIES THAT







DELAYED GASTRIC

EMPTYING (DGE) 1,2,3



NON-ENFit Product Code - 20-4100 ENFit Product Code - 43-4100



more about FARRELL* Valve

1. Kazi N et al. Enteral feeding associated gastroesophageal reflux and aspiration pneumonia: a review. Nutrition Review. 1996;54(10):324-328.

11. Ukleja A. Altered GI motility in critically ill patients: Current understanding of pathophysiology, clinical impact, and diagnostic approach. Nutrition in Clinical Practice. Feb. 2010; 25(1);16-25.

2. Dunn et al. Long-term quantitative results following fundoplication and antroplasty for gastroesophageal reflux and delayed gastric emptying in children. Am J Surg. 1998;175;27-29. 3. Fonkalsrud E et al. Surgical treatment of gastroesophagael reflux in children: acombined hospital study of 7467 patients. Pediatrics. 1998;101(3):419-422. 4. Orr WC. CPAP and Things that Go "Burp" in the Night. J Clin Sleep Med. 2008; 4(5): 439-440. 5. Salet G et al. Responses to gastric distension in functional dyspepsia. Gut. 1998; 42(6:823-829). 6. Ladabaum U et al. Gastric distension correlates with activation of multiple cortical and subcortical regions. Gastroenterology. Feb 2001; 2:369-376. 7. Reese Parish C. Enter al Feeding: The Art and the Science. Nutrition in Clinical Practice. 2003;18:76-85. 8. Zhang M, Hubbard J, Rudnicki SA, et al. Survey of current enteral nutrition practices in treatment of amyotrophic lateral sclerosis. Espen J 2013;8;e25-e28. 9. Parker CM et al. Aspiration and the risk of ventilator-associated pneumonia. Nutrition in Clincal Practice. 2004; 19:597-608. 10. Singer P et al. To eat or to breathe? The answer is both! Nutritional management during noninvasive ventilation. Critical Care. 2018;22:27.